


This is the QR code to open the Installation website.



Start the QR Scanner App (marked in red)



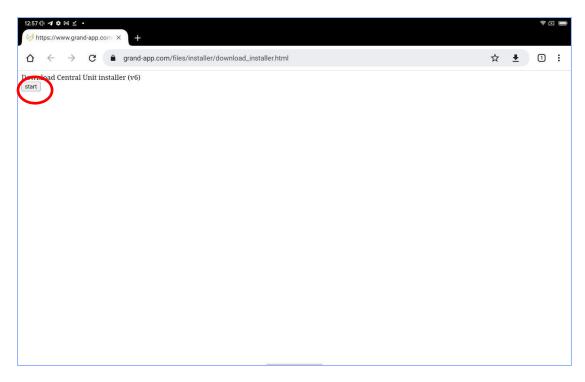
Start the QR Scanner and start scan the QR code.



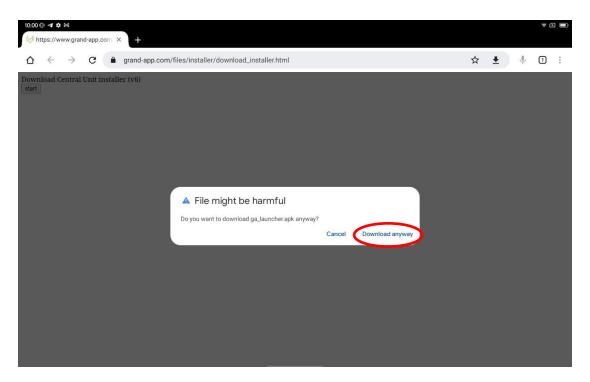
Scanning the QR Code



The QR code scanner will automatically open the installation page.




Once the installation page is displayed, click the "start" button.



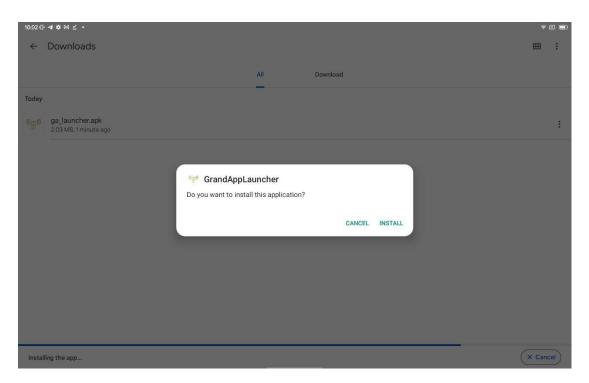
Click the "Download Anyway"

10:01	「山豆谷川・			(R-	
÷	Downloads			⊞	:
		All	Download		
Today					
Grand	ga_launcher.apk 2.03 MB, 1 minute ago				:
		The app wasn't installed.			

Once the download completed, it will show the ga_launcher.apk in the downloaded section



Click the "Files" application



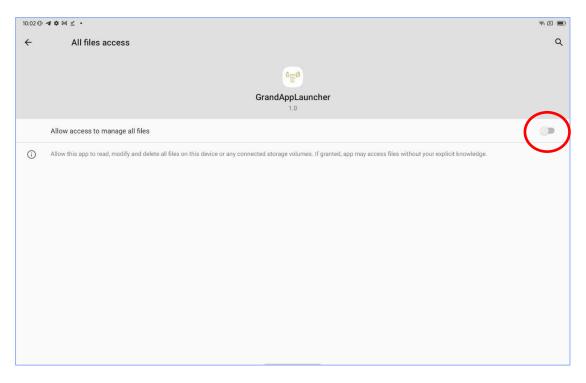
Locate the Downloads folder in the "Internal Storage" directory.

In the Downloads folder locate the "ga_launcher.apk" file and click the file to install it.

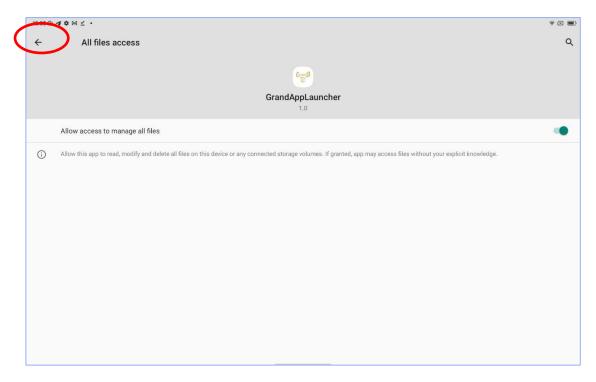
Click the "install" button.

IDEAD OF A DEST OF A DEST

Click the "please confirm storage permission"



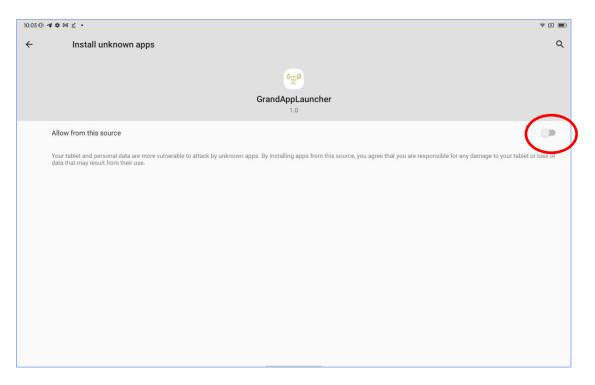
Click the "switch" button to enable access to manage all files



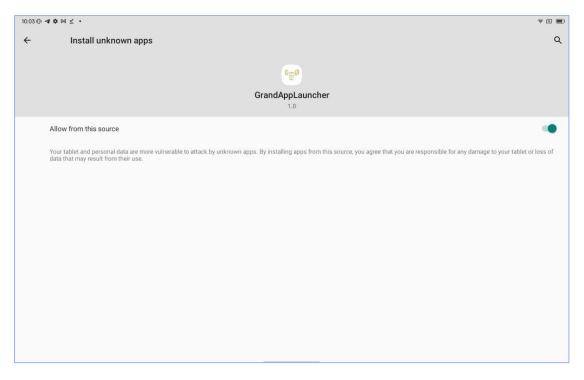
Click the "back button"

10:03 ① ◀ ✿ 🕅 🗹 🔸	÷ 🛙 🔳
PLEASE CONFIRM INSTALL FROM UNKNOWN SOURCES	
PLEASE CONFIRM INSTALL FROM UNKNOWN SOURCES unknown sources permission new show button unknown sources permission new check/PermissionRequiered unknown sources permission new check/PermissionRequiered storage permission new continueToNextSiep storage permission new contribution storage permission new contribution storage permission new contribution storage permission new contribution storage permission new constant storatuncherSteps thissIsFlatTime: storatuncherSteps MainActivity onCreate	

Click the "please confirm install from unknown sources"



Click the "switch" button to enable installation of the app from unknown sources.



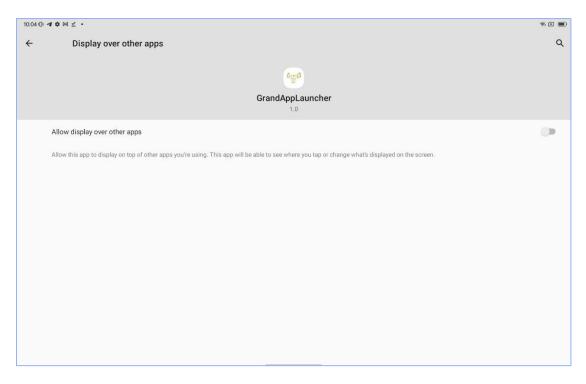
Click the "back" button

display over other apps permission new checkPermissionRequiered confirmFromUnknovmSources new startNextStep unknown sources permission new checkPermissionRequiered nextstep unknown sources permission new checkPermissionRequiered nextstep unknown sources permission new checkPermissionRequiered unknown sources permission new checkPermissionRequiered storage permission new continueToNextStep storage permission new sontart startLauncherSteps	10030년· 제 후 에 소 • 국 교 문
display over other apps permission new checkPermissionRequiered display over other apps permission new checkPermissionRequiered oonfirmFromUnknownSources new startNextStep confirmFromUnknownSources new startNextStep unknown sources permission new checkPermissionRequiered nextstep unknown sources permission new checkPermissionRequiered nextstep unknown sources permission new checkPermissionRequiered storage permission n	PLEASE CONFIRM DISPLAY OVER OTHER APPS
	display over other apps permission new show button display over other apps permission new checkPermissionRequiered display over other apps permission new checkPermissionRequiered confirmFromUhknownSources new startNextStep confirmFromUhknownSources new startNextStep

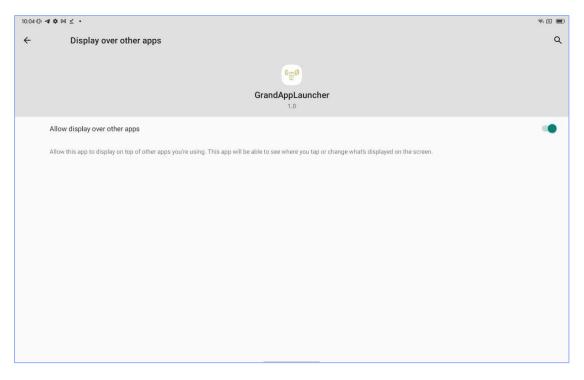
Click "please confirm display over other apps" button

10.07.0)·44 · M · L · ·	R. S. 🔳
←	Display over other apps	
۸	Android Auto Allowed	
÷	Digital Wellbeing Allowed	
G	Google Allowed	
2	Google Play services Allowed	
Gent	GrandAppLauncher Not allowed	
	Meet Allowed	
c	Phone Allowed	
*	Photos Allowed	
٠	PowerPoint Not allowed	
0	Telegram Not allowed	

Click the GrandAppLauncher application to allow displaying over other apps



Click the "switch" button to enable the GrandAppLauncher to display over other apps.



Click the "back" button



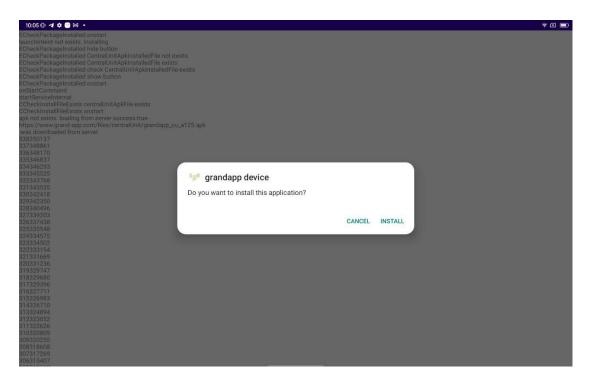
Click "please confirm start downloading app from server" button

10.04 (J) 4 ¢ M ∠ •
22021901
21021719
20021065
19019191
18017306
7016971
16016164
15015379
4014437
3012814
201192
1011065
10110791
000934
5005519
2003/19 7007891
6006611
500523
3003253 4004325
4094253
2002115
100277
abk not exists, loading from server
apk not exists, toating not server getFileFromServer ktfileNameForApkFileNameFile not exists success;true
gernierromberver ukmeineron/appriervanierrie not exasis successitue https://www.grand-app.com/files/central/init/defaultFileName.txt was downloaded from server
nutps://www.graido-app.com/app
generationserver carrievanerie and exists
check install file exists how button
Creek install FileFixes to Woutcon CostartGetFileFromServer
Conextinitiatinezzais oristant displayOverOtherApps new startNextStep
displayover unit-rupps new statistic treatable display over other apps permission new checkPermissionRequiered nextstep
display over other apps permission new check/remissionRequired
display over other apps permission new check-emission new chec
display over other apps permission new oper-committorinitorinisources display over other apps permission new hide button
aspay over other apps permission new noe outon display over other apps permission new show button
display over other apps permission new show button display over other apps permission new show button
display over other apps permission new snow bottom display over other apps permission new checkPermissionRequiered
display over other apps permission new checkPermissionRequiered
arsplay over other apps permission new check-termissionkequiered confirmEromUnknownSources new startNextStep
confirmFromUnknownSources new startvextstep
commercial control
unknown sources permission new checkPermissionRequired nextstep unknown sources permission new checkPermissionRequired nextstep
unknown sources permission new checkPermissionRequiered
unknown sources permission new checkPermissionRequiered
storage permission new continueToNextStep
storage permission new onstart
start.aunchersteps tinsts-first i me
artLauncherSteps thisIsFirstTime

Download will start and it will show the progress by displayed the total bytes downloaded.

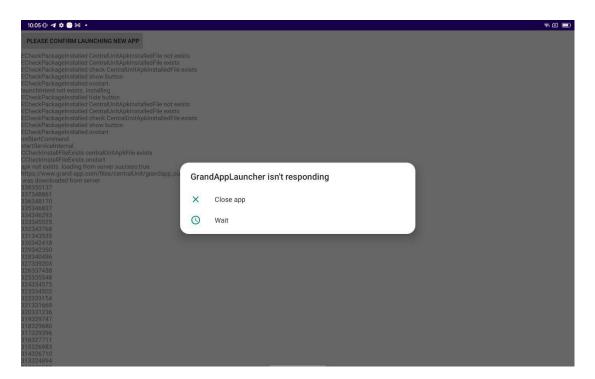
heckPackageInstalled CentralUnitApkInstalledFile not exists heckPackageInstalled CentralUnitApkInstalledFile exists heckPackageInstalled show button heckPackageInstalled onstart StartCommand artServiceInternal heckInstallFileExists centralUnitApkFile exists heckInstallFileExists centralUnitApkFile heckInstallFileExists centralUnitApkFile exists heckInstallFileExists centralUnitApkFile heckInstallFileExists centralUnitApkFileExists heckInst	10.05 () 🕫 🗢 🕼 🕴	ş 🗉 🔳
heckPackageInstalled CentralUnitApkInstalledFile exists heckPackageInstalled show button. heckPackageInstalled show button. StartCommand TisEvriceInternal heckInstallFileExists centralUnitApkFile exists heckInstallFileExists centralUnitApkFile exists heckInstallFileExists construe sdownloaded from server success.true sdownloaded from server 3350137 348861 3354837 4346293 3354525 2343768 13345525	PLEASE CONFIRM LAUNCHING NEW APP	
heckPackageInstalled CentralUnitApkInstalledFile exists heckPackageInstalled show button. heckPackageInstalled show button. StartCommand TisEvriceInternal heckInstallFileExists centralUnitApkFile exists heckInstallFileExists centralUnitApkFile exists heckInstallFileExists construe sdownloaded from server success.true sdownloaded from server 3350137 348861 3354837 4346293 3354525 2343768 13345525	Chark Backagale talled Control loit Ank latallad Eile and exists	
heckPackageInstalled show button: StartCommand StartComm	ECheckPackageInstalled CentralUnitApkInstalledFile exists	
heckPackageInstalled onstart StartCommand rtServiceInternal heckInstallFileExists contraltUnitApkFile exists heckInstallFileExists contralUnitApkFile exists heckInstallFileExists contralUnitApkFile exists heckInstallFileExists contralUnitApkFile exists heckInstallFileExists contralUnitApkFile exists a downloaded from server as d	ECheckPackageInstalled check CentralUnitApkInstalledFile exists	
artSeviceInternal heckInstallFileExists centralUnitApkFile exists heckInstallFileExists centralUnitApkFile exists heckInstallFileExists centralUnit/grandapp_cu_a125.apk as downloaded from server 8350137 7348861 6348170 5346837 4346293 3345525 2343768 1345525 2343768 1345525 2343768 1345325 2343768	ECheckPackageInstalled onstart	
heckInstillFileExists centralUnitApKFile exists heckInstillFileExists centralUnitApKFile exists hscellstillExists centralUnit/grandapp_cu_a125.apK as downloaded from server 8350137 7348861 6348170 5346837 4346293 3345525 2343768 1343535 0342418		
k not exists. loading from server successtrue ps://www.grand-app.cow/files/centralUnit/grandapp_cu_a125.apk as downloaded from server 7348861 6348170 5346837 4346293 3345525 2343768 13345525 2343768 13345525	CCheckInstallFileExists centralUnitApkFile exists	
ps://www.grand-app.com/files/centralUnit/grandapp_cu_a125.apk as downloaded from server 8350137 7348861 6348170 5346837 4346293 3345525 2345768 1345525 2343768	CCheckInstallFileExists onstart	
as downloaded from server 8350137 7348861 6348170 5346837 4345293 3345525 2343768 1345525 2343768 1343535		
7348861 534687 4346293 3345525 2343768 1343535 0342418	was downloaded from server	
6348170 5346837 4346293 3345525 2343768 1343535 0342418	338350137	
4346293 3345525 2343768 1343535 0342418	336348170	
3345525 2343768 1343535 0342418 9342350	335346837	
1343535 0342418 9342350	333490293 333345525	
0342418 9342350	332343768	
9342350	331343555 330342418	
	329342350	
	328340496 327339203	
6337438	326337438	
	325335548 324334575	
3334502	323334502	
	32233154 32133169	
	321331009	
	319329747	
	318236480 317329396	
6327711	316327711	
	315326983 314326710	
3324894	313324894	
	312323052 311322626	
0320809	310320809	
	309320255	
	308318608 307317269	
6315407	306315407	

When download completed, click the "please confirm launching new app"



It will ask to install grandapp central unit application.

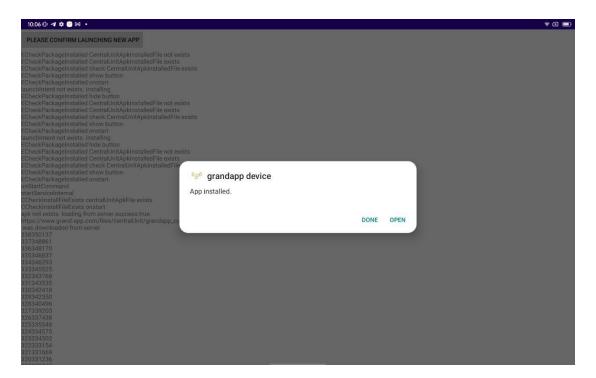
Click "install" to start the installation.



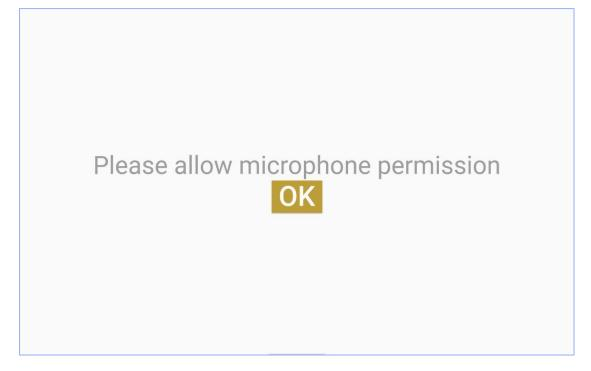
The message of "GrandAppLauncher isn't responding" might be popped-up. Click the "wait" and installation process will continue.

PLEASE CONFIRM LAUNCHING NEW APP CheckPackageInstalled CentralUnitApkInstalledFile not exists CheckPackageInstalled CentralUnitApkInstalledFile exists CheckPackageInstalled Show button CheckPackageInstalled CentralUnitApkInstalledFile not exists CheckPackageInstalled CentralUnitApkInstalledFile exists CheckPackageInstalled Check CentralUnitApkFile exists CheckPackageInstalled
CheckPackageInstalled CentralUnitApkInstalledFile exists CheckPackageInstalled CentralUnitApkInstalledFile exists CheckPackageInstalled Show button CheckPackageInstalled CentralUnitApkInstalledFile exists CheckPackageInstalled CentralUnitApkInstalledFile exists CheckPackageInstalled CheckCentralUnitApkInstalledFile Exists CheckPackageInstalled CheckPackageInstalle
pk not exists, loading from server success:true- tips//www.grand-app.com/files/centraiUnit/grandapp_co. 8350137 37348861 36348170 36348170
38350137 37348861 36348170 3534637
28340496 27339203
2233104 21331669 0732138

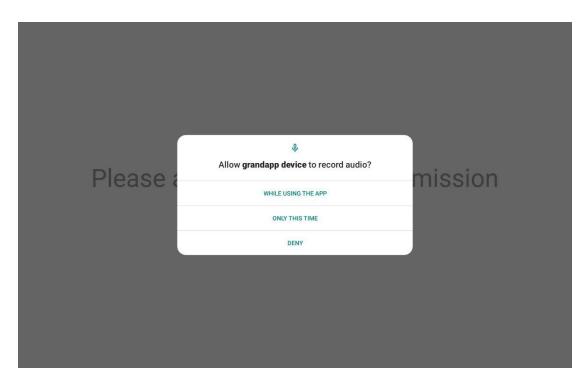
It will show the progress of installing the GrandApp Central Unit application



When installation done, click the "open" button

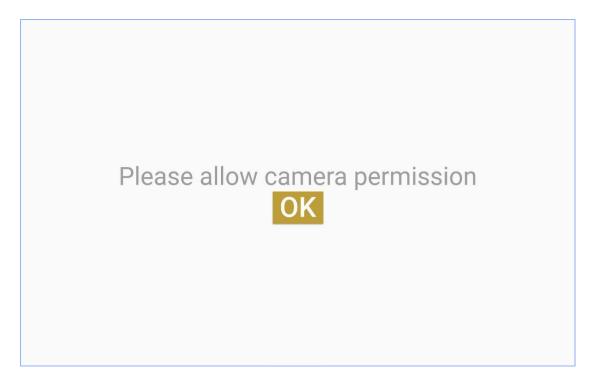


The GrandApp Central Unit application is installed and it asks to have permission to the microphone. Click the "OK" button.



The pop-up question for recording audio permission will be displayed.

Click the "while using the app"




Click "OK" to enable permission to the camera

Pleas	Allow grandapp device to take pictures and record video?	ssion
1.000	WHILE USING THE APP	
	ONLY THIS TIME	
	DENY	

The pop-up question for recording video permission will be displayed.

Click the "while using the app"



The Central Unit application is ready to be used.